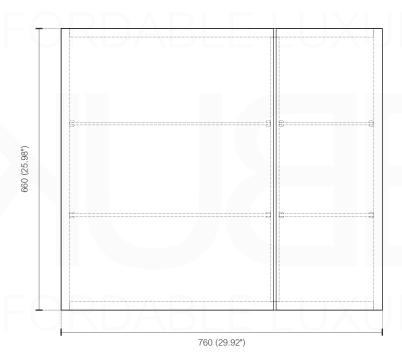



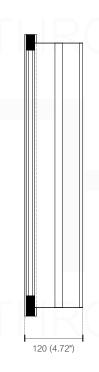
MEDICINE CABINET KM1260

Dimensions:	width	depth	height
inches	49.6"	4.72"	25.98"
mm	1260	120	660

NOTE: DIMENSIONS AND TECHNICAL DETAILS ARE SUBJECT TO CHANGE WITHOUT NOTIC









#KM760
Box 1 of 2



#KM500

Box 1 of 2