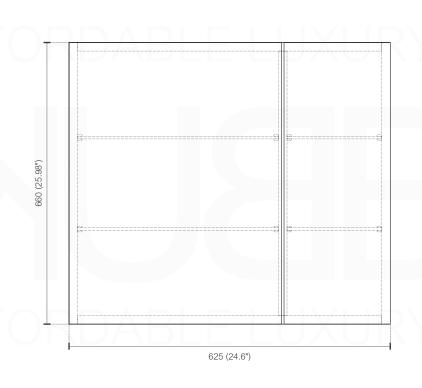
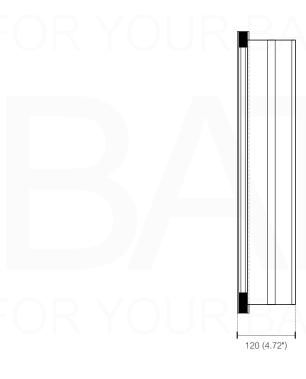



MEDICINE CABINET KM625

Dimensions:	width	depth	height
inches	24.6"	4.72"	25.98"
mm	625	120	660

NOTE: DIMENSIONS AND TECHNICAL DETAILS ARE SUBJECT TO CHANGE WITHOUT NOTICE







FORDABLE LUXURY FOR YOUR BATHROON